United Asian High Yield Bond Fund



Why Invest?

- Flexible duration: The United Asian High Yield Bond Fund A SGD Dist Hedged (the "Fund") maintains a nimble effective duration positioning of 2.20 years as of August 2024. This allows the Fund to be more resilient to interest rate changes and policy repercussions.
- Attractive dividend payout: For Class SGD Dist, the current distribution policy is 7.0 per cent per annum, paid out monthly, which may be suitable for investors who are seeking regular income¹.
- China's fading dominance: The proportion of Mainland China-based issues is around a fifth of the Asian high-yield market in July 2024, compared to when Chinese property high yields comprised a third of the market, and China overall made up over half the market in 2019.
- **Diversification opportunities:** Currently the geographic spread has widened considerably with markets like Hong Kong, Macao, India and the Philippines featuring more prominently among the Top 10 largest Asian issuers of high-yield bonds.

August 2024 Portfolio Performance

The United Asian High Yield Bond Fund - A SGD Dist (Hedged)	+0.50 per cent ²
Benchmark: J.P. Morgan Asia Credit Index (JACI) Non- Investment Grade Total Return Index	-2.08 per cent

Source: Morningstar, Performance from 31 July 2024 to 31 August 2024 in SGD terms

Performance Review

In August 2024, the outperformance of the Fund against the benchmark was mainly due to the underweight in China Real Estate and overweight in Financial. Year to date, the Fund returned 8.77 per cent versus the benchmark of 11.35 per cent.

Portfolio Positioning

We remain defensive in China's high-yield Real Estate sector as the physical market has not displayed a sustained recovery and we expect more volatility to persist. However, we see value in the rest of the Asia high-yield space. Amidst the high-interest rates environment, we continue to stay up in credit quality, maintaining our preference for issuers with solid fundamental or good access to diversified funding sources.

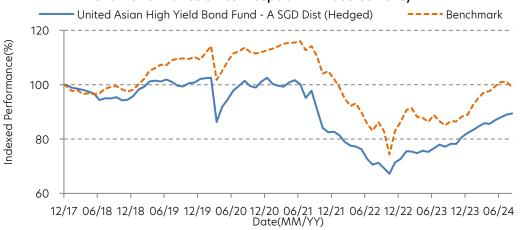
The Fund will continue to: 1) Be prudent when deploying cash, overweighting shorter-dated high-yielding papers with more certainty of refinancing/repayment; 2) Focus on companies/industries that have good access to the capital market and better fundamentals; 3) Have a 60/40 approach, where 60 per cent of the portfolio is buy and hold and 40 per cent is for tactical allocation; and 4) Strategic positioning for the years ahead while maintaining stable risk-adjusted returns.

² Fund performance is on a Net Asset Value ("NAV") basis, with dividends and distributions reinvested (if any).



Performance (Class A SGD Dist (Hedged))

Fund Performance Since Inception³ in Base Currency



Past performance is not necessarily indicative of future performance.

Fund performance is calculated on a NAV to NAV basis.

Benchmark: J.P. Morgan Asia Credit Index (JACI) Non-Investment Grade Total Return Index.

Source: Morningstar. Performance as at 31 August 2024, SGD basis, with dividends and distributions reinvested, if any.

	Cumulative Performance (%)	Annualised Performance (%)			
	1 month	1 Year	3 Years	5 Years	Since Inception
Fund NAV to NAV	0.50	15.86	-2.93	-2.13	-1.65
Fund (Charges applied^)	-2.52	12.38	-3.91	-2.72	-2.10
Benchmark	-2.08	16.49	-4.64	-1.99	-0.14

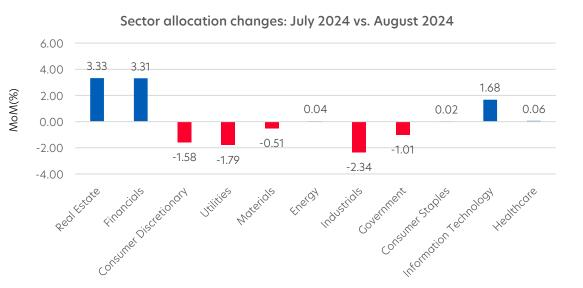
Source: Morningstar. Performance as at 31 August 2024, SGD basis, with dividends and distributions reinvested, if any. Performance figures for 1 month till 1 year show the per cent change, while performance figures above 1 year show the average annual compounded returns. Benchmark: J.P. Morgan Asia Credit Index (JACI) Non-Investment Grade Total Return Index. Past performance is not necessarily indicative of future performance. ^Includes the effect of the current subscription fee that is charged, which an investor might not pay.

All statistics quoted in the write-up are sourced from Bloomberg as at 31 August 2024 unless otherwise stated.

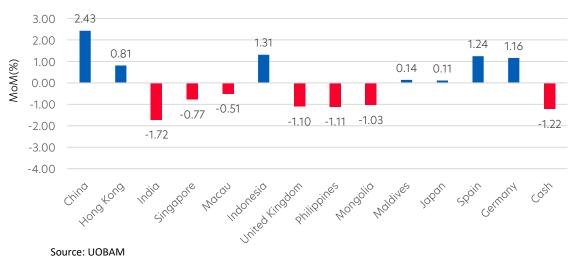
³ The United Asian High Yield Bond Fund- SGD Dist (ISIN Code: SG9999010029), SGD Acc (ISIN code: SG9999010011), A SGD Acc (Hedged) (ISIN Code: SG9999017628) and A SGD Dist (Hedged) (ISIN Code: SG9999017636) were incepted on 2 April 2013, 19 May 2015, 26 January 2018 and 18 December 2017 respectively.



Portfolio Changes



Country allocation changes: July 2024 vs. August 2024



Portfolio Review

Analyst Insights

The new positions we added to the portfolio in August 2024 were Corporate Credit in Hong Kong and Mongolia Financials. Meanwhile, we sold positions in the technology, media, and telecom (TMT) sector.

As shown on the left charts, the biggest decrease in the sector allocation change for August 2024 was in Industrials (-2.34 per cent), whereas the biggest increase was in Real Estate (+3.33 per cent). In terms of country allocation changes, the Fund has the biggest decrease in India (-1.72 per cent) and the most increase in China (+2.43 per cent) for August 2024.

3



Market Review

Government bonds: The US Treasury (UST) yields bull-steepened (a change in the yield curve caused by short-term interest rates falling faster than long-term rates, resulting in a higher spread between the two rates) in August 2024 with yields pivoting lower across the curve. This was driven by a softening labour market and a subtle nod to a September (2024) rate cut. The futures market was pricing in 100bps cumulative rate cuts for the remaining three Federal Open Market Committee (FOMC) meetings till the end of 2024 and more than 100bps in 2025. The 2-year and 10-year UST yields declined to 3.92 per cent (-34 basis points, bps) and 3.91 per cent (-13bps) in August 2024. The speech from the US Federal Reserve (Fed) chair Jerome Powell was dovish at the Jackson Hole Economic Policy Symposium in August 2024, saying "the time has come for policy to adjust" and "further cooling in labour market conditions". While "the direction of travel is clear, and the timing and pace of rate cuts will depend on incoming data, the evolving outlook and the balance of risks".

Corporate bonds: The JP Morgan Asia Credit Non-Investment Grade (non-IG) gained 0.48 per cent, led mainly by Hong Kong Real Estate. In August 2024, credit spreads tightened as investors were comfortable with credit risk and chased high coupon assets. In China's property space, the local government was trying to boost the physical property market by considering allowing homeowners to refinance as much as US\$5.4 trillion of mortgages to lower borrowing costs for millions of families and boost consumption. This positive news was offset by the poor first half of 2024 earnings from China Vanke Co Limited (Vanke) and Shui On Land Limited (Shui On). Vanke reported a significant decline in earnings before interest, taxes, depreciation, and amortisation (EBITDA) and Shui On's net income dropped by 80 per cent. Hong Kong property developer, New World Development Company Limited (New World Development) also reported its first loss in 20 years. However, the positive news of New World Development receiving a HK\$9 billion bid for its Art Mall offset the negative sentiment. In the non-property space, West China Cement Limited reported a poor first half-year (2024) result in August 2024 due to weak economic growth in China.

The primary issues of Asia ex-Japan G3 currency bonds (bonds issued in US Dollars, Japanese Yen, or Euros) slowed to US\$11.5 billion, down by 23 per cent month-on-month (m/m) due to the summer lull and the increasing volatility that rocked markets at the start of August 2024. Nevertheless, monthly issuances were up 31 per cent year-on-year (y/y) as issuers front-loaded their funding needs due to concerns about higher UST volatility ahead of the US elections in November 2024. Notable issues in the high-yield space include New World Development and ReNew Energy Global re-tap, which performed well in the secondary market. Year-on-year total supply increased by 26 per cent to US\$114.6 billion (Both IG and High Yield).

Investment Objective

The investment objective of the United Asian High Yield Bond Fund is to seek to achieve a total return consisting of high income and capital appreciation by investing primarily in high yield fixed income or debt securities (including money market instruments) issued by Asian corporations, financial institutions, governments and their agencies.

Fund Information

Base CurrencyFund SizeFund ManagerSGDSGD 43.74 milMelvin Chan





Important Notice and Disclaimers

Distributions will be made in respect of the Distribution Classes of the Fund. Distributions are based on the NAV per unit of the relevant Distribution Class as at the last business day of the calendar month or quarter. The making of distributions is at the absolute discretion of UOBAM and that distributions are not guaranteed. The making of any distribution shall not be taken to imply that further distributions will be made. UOBAM reserves the right to vary the frequency and/or amount of distributions. Distributions from a fund may be made out of income and/or capital gains and (if income and/or capital gains are insufficient) out of capital. Investors should also note that the declaration and/or payment of distributions (whether out of income, capital gains, capital or otherwise) may have the effect of lowering the net asset value (NAV) of the relevant fund. Moreover, distributions out of capital may amount to a reduction of part of your original investment and may result in reduced future returns. Please refer to the Fund's prospectus for more information.

All information in this publication is based upon certain assumptions and analysis of information available as at the date of the publication and reflects prevailing conditions and UOB Asset Management Ltd ("UOBAM")'s views as of such date, all of which are subject to change at any time without notice. Although care has been taken to ensure the accuracy of information contained in this publication, UOBAM makes no representation or warranty of any kind, express, implied or statutory, and shall not be responsible or liable for the accuracy or completeness of the information.

Potential investors should read the prospectus of the fund(s) (the "Fund(s)") which is available and may be obtained from UOBAM or any of its appointed distributors, before deciding whether to subscribe for or purchase units in the Fund(s). Returns on the units are not guaranteed. The value of the units and the income from them, if any, may fall as well as rise, and is likely to have high volatility due to the investment policies and/or portfolio management techniques employed by the Fund(s). Please note that the graphs, charts, formulae or other devices set out or referred to in this document cannot, in and of itself, be used to determine and will not assist any person in deciding which investment product to buy or sell, or when to buy or sell an investment product. An investment in the Fund(s) is subject to investment risks and foreign exchange risks, including the possible loss of the principal amount invested. Investors should consider carefully the risks of investing in the Fund(s) and may wish to seek advice from a financial adviser before making a commitment to invest in the Fund(s). Should you choose not to seek advice from a financial adviser, you should consider carefully whether the Fund(s) is suitable for you. Investors should note that the past performance of any investment product, manager, company, entity or UOBAM mentioned in this publication, and any prediction, projection or forecast on the economy, stock market, bond market or the economic trends of the markets is not necessarily indicative of the future or likely performance of any investment product, manager, company, entity or UOBAM or the economy, stock market, bond market or economic trends of the markets. Nothing in this publication shall constitute a continuing representation or give rise to any implication that there has not been or that there will not be any change affecting the Funds. All subscription for the units in the Fund(s) must be made on the application forms accompanying the prospectus of that fund.

The above information is strictly for general information only and is not an offer, solicitation advice or recommendation to buy or sell any investment product or invest in any company. This publication should not be construed as accounting, legal, regulatory, tax, financial or other advice. Investments in unit trusts are not obligations of, deposits in, or guaranteed or insured by United Overseas Bank Limited, UOBAM, or any of their subsidiary, associate or affiliate or their distributors. The Fund(s) may use or invest in financial derivative instruments and you should be aware of the risks associated with investments in financial derivative instruments which are described in the Fund(s)' prospectus.

This advertisement or publication has not been reviewed by the Monetary Authority of Singapore.

UOB Asset Management Ltd Co. Reg. No. 198600120Z