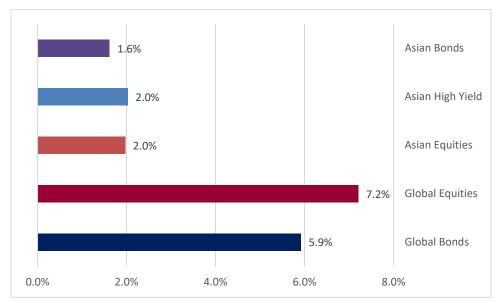


UOBAM Invest Individual



Q4 2023 Market developments

- Global equities and bonds rose in the fourth quarter of the year due to dovish US Federal Reserve (Fed) comments and expectations of central banks cutting interest rates in 2024.
- Equity market volatility, measured by the CBOE Volatility Index (VIX Index), decreased over the quarter to its lowest level since the pandemic.
- Asian equities and bonds also rose but to a lesser extent compared to their global counterparts as concerns over China's economic growth prospects linger.



Asset class performance (% in SGD terms) 30 September 2023 – 31 December 2023

Source: UOBAM/Bloomberg. Asset class performance from 30 September – 31 December 2023.

Indices used as follows:	
Asian Bonds	J.P.Morgan Asia Credit (JACI) Investment Grade Index;
Asian High Yield	J.P.Morgan Asia Credit (JACI) Non-Investment Grade Index;
Asian Equities	MSCI AC Asia ex Japan Index;
Global Equities	MSCI All Country World Index (ACWI); and
Global Bonds	Bloomberg Global Aggregate Index on a Net Asset Value basis.

Please note that there are limitations to the use of such indices as proxies for the past performance in the respective asset classes. The historical performance presented should not be used as a proxy for the future or likely performance.

Global equities declined in the earlier part of the quarter as a rise in long-term government bond yields significantly tightened financial conditions. The U.S. 10-year Treasury yield rose above 5.0% in October 2023, hitting a 16-year peak. This was despite falling inflation amidst resilient economy in most countries. However, global equities rebounded strongly in November and December 2023 as bond yields retreated. After a lengthy cycle of aggressive interest-rate hikes, developed market central banks left interest rates unchanged in the fourth quarter against a backdrop of sharply higher borrowing costs, slowing inflation, and weaker growth expectations, bolstering views that policy rates have peaked. The US Fed held its key interest rate steady for the third straight time in December 2023 and indicated at least three rate cuts in 2024. Market participants were even more optimistic and priced in more aggressive rate cuts, which further boosted global equities.

In Asia, China's economic performance continued to be sluggish. Despite third-quarter Gross Domestic Product (GDP) expanding by 4.9% from a year ago, contracting manufacturing activity and a slowing service sector, coupled with weakness in the property industry burdened the

country's recovery and investor sentiments. Elsewhere in Asia, Taiwan and Indian stocks outperformed global equities due to technology stocks' rally and strong corporate earnings.

For fixed income, US government bond yields ended the year markedly lower. The shorter-term U.S. 2 Year Treasury yield fell from a peak of 5.2% to 4.3% while the U.S. 10 Year Treasury yield fell from 5.0% to 3.9% by the end of December 2023 on signs of cooling inflation, moderating economic activity and a softening labour market. Dovish comments from the Fed and an indication of at least three rate cuts in 2024 also boosted bond prices.

UOBAM Invest Digital Adviser (Individuals)

Q4 2023 Highlights

What happened in 4Q23?

- · Central banks kept rates unchanged during the quarter
- Rate cuts expected to start in 2024
- China continued to be weighed down by property sector woes



- Global equities rose strongly in November and December 2023
- US bond yields fell as recession threats dissipated
- Technology stocks led the Taiwan and Indian market rally



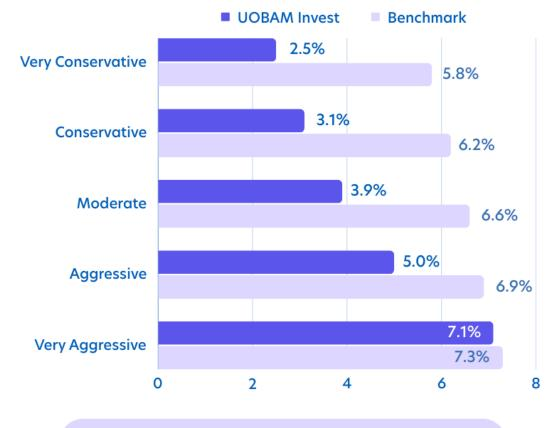




Looking ahead



- We have a positive outlook for both bonds and equities in 2024
- Higher quality bonds will remain important as a source of income
- We recommend investors to stay invested for the long term

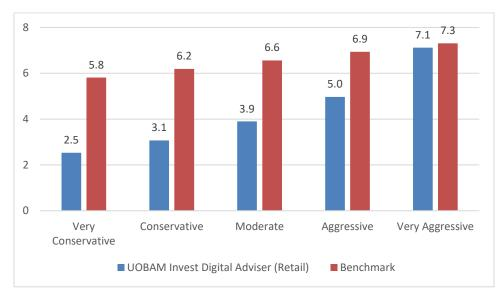


Portfolio returns (%) 30 Sep 2023 - 31 Dec 2023

All portfolios underperformed their benchmarks in Q4 2023, as short duration bond and money market funds did not perform as well as the longer duration global bond index.

Portfolio performance

 As of 31 December 2023, UOBAM Invest portfolio returns for the fourth quarter, ranged between 2.5 percent to 7.1 percent. The portfolios underperformed the benchmarks due to its higher fixed income exposure and short duration holdings, in a quarter where equities outperformed fixed income and long duration bonds outperformed short duration.



Portfolio returns (% in SGD terms) 30 September 2023 – 31 December 2023

Source: Factset / UOBAM. Portfolio returns from 30 September – 31 December 2023.

Benchmark composition:

Very Conservative:	20% Global Equities + 80% Global Bonds,
Conservative:	40% Global Equities + 60% Global Bonds,
Moderate:	60% Global Equities + 40% Global Bonds,
Aggressive:	80% Global Equities + 20% Global Bonds,
Very aggressive:	100% Global Equities.

Past performance of the portfolio or UOBAM and any past performance, prediction, projection or forecast on the economy or markets are not necessarily indicative of the future or likely performance of the portfolio or UOBAM. Portfolio returns on the scheme is calculated on a single pricing basis.

1. Very Conservative portfolio

Period (as at 31 December 2023)	Portfolio Return (%)	Benchmark Return (%)
3 months	2.5	5.8
6 months	1.3	3.4
1 year	6.6	8.3
Since Inception (26 July 2020)	-2.5	0.1

Source: UOBAM as of 31 December 2023. Benchmark composition: 20% Global Equities + 80% Global Bonds

Since inception returns are annualised | The information about asset allocation provided herein are subject to change at the discretion of UOBAM without prior notice. Past performance of the portfolio or UOBAM and any past performance, prediction, projection or forecast on the economy or markets are not necessarily indicative of the future or likely performance of the portfolio or UOBAM. Returns are calculated on a single pricing basis.

For the three-month period ending 31 December 2023, this portfolio was up 2.5%. All asset classes had positive performance. The shorter duration bond and money market funds did not perform as well as the longer duration global bond index. The largest contributor was from global equities.

Over the one-year period, the portfolio gained 6.6%. All asset classes had positive performance and the largest contributor was US equities.

2. Conservative portfolio

Period (as at 31 December 2023)	Portfolio Return (%)	Benchmark Return (%)
3 months	3.1	6.2
6 months	1.3	3.7
1 year	7.4	11.2
Since Inception (26 July 2020)	0.3	2.3

Source: UOBAM as of 31 December 2023. Benchmark composition: 40% Global Equities + 60% Global Bonds

Since inception returns are annualised | The information about asset allocation provided herein are subject to change at the discretion of UOBAM without prior notice. Past performance of the portfolio or UOBAM and any past performance, prediction, projection or forecast on the economy or markets are not necessarily indicative of the future or likely performance of the portfolio or UOBAM. Returns are calculated on a single pricing basis.

For the three-month period ending 31 December 2023, this portfolio was up 3.1%. All asset classes had positive performance. The shorter duration bond and money market funds did not perform as well as the longer duration global bond index. The largest contributor was from US equities.

Over the one-year period, the portfolio gained 7.4%. All asset classes had positive performance and the largest contributor was global equities.

3. Moderate portfolio

Period (as at 31 December 2023)	Portfolio Return (%)	Benchmark Return (%)
3 months	3.9	6.6
6 months	2.3	4.0
1 year	10.1	14.2
Since Inception (26 July 2020)	2.4	4.5

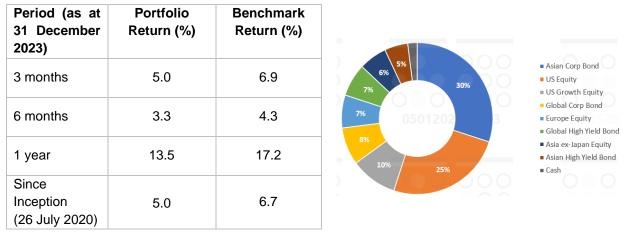
Source: UOBAM as of 31 December 2023. Benchmark composition: 60% Global Equities + 40% Global Bonds

Since inception returns are annualised | The information about asset allocation provided herein are subject to change at the discretion of UOBAM without prior notice. Past performance of the portfolio or UOBAM and any past performance, prediction, projection or forecast on the economy or markets are not necessarily indicative of the future or likely performance of the portfolio or UOBAM. Returns are calculated on a single pricing basis.

For the three-month period ending 31 December 2023, this portfolio was up 3.9%. All asset classes had positive performance. The shorter duration bond fund underperformed the longer duration global bond index as yields fell over the quarter. The US government bond allocation also underperformed the global bond index as government bonds underperformed corporate bonds. The largest contributor was from US equities.

Over the one-year period, the portfolio gained 10.1%. All asset classes had positive performance and the largest contributor was US equities.

4. Aggressive portfolio





Since inception returns are annualised | The information about asset allocation provided herein are subject to change at the discretion of UOBAM without prior notice. Past performance of the portfolio or UOBAM and any past performance, prediction, projection or forecast on the economy or markets are not necessarily indicative of the future or likely performance of the portfolio or UOBAM. Returns are calculated on a single pricing basis.

For the three-month period ending 31 December 2023, this portfolio was up 5.0%. All asset classes had positive performance. The shorter duration bond fund underperformed the longer duration global bond index as yields fell over the quarter. The largest contributor was from US equities.

Over the one-year period, the portfolio gained 13.5%. All asset classes had positive performance and the largest contributor was US equities.

5. Very Aggressive portfolio

Period (as at 31 December 2023)	Portfolio Return (%)	Benchmark Return (%)
3 months	7.1	7.3
6 months	4.6	4.5
1 year	18.7	20.2
Since Inception (26 July 2020)	5.9	8.9

Source: UOBAM as of 31 December 2023. Benchmark composition: 100% Global Equities

Since inception returns are annualised | The information about asset allocation provided herein are subject to change at the discretion of UOBAM without prior notice. Past performance of the portfolio or UOBAM and any past performance, prediction, projection or forecast on the economy or markets are not necessarily indicative of the future or likely performance of the portfolio or UOBAM. Returns are calculated on a single pricing basis.

For the three-month period ending 31 December 2023, this portfolio was up 7.1%. All asset classes had positive performance. Allocation to high yield bonds detracted as it underperformed global equities. The largest contributor was from US growth equities.

Over the one-year period, the portfolio gained 18.7%. All asset classes had positive performance and the largest contributor was US equities.

Looking ahead

- Although market volatility has decreased, monetary policy remains in focus
- We are constructive on equities and see more stocks participating in the rally
- Higher quality bonds remain attractive and act as an important portfolio stabiliser

Financial market volatility decreased over the quarter to its lowest level since the pandemic, driven by renewed speculation of a dovish Fed policy going forward which led to a retreat in government bond yields. Inflation data suggests that elevated inflationary pressures are starting to ease towards the Fed's target, leading to the shift in the Fed policy conversations from holding interest rates higher for longer, to rate cuts in 2024. Economic activity is forecasted to moderate, as tighter financial conditions begin to weigh on the economy, albeit remaining expansionary. Against this backdrop, a US economic soft landing is increasingly probable given that inflation is coming down while the economy continues to expand.

As such, we remain constructive on US equities due to its favourable economic outlook. We remain cautious on European equities as growth in the Eurozone is relatively weaker. Being more dependent on external demand, it may be hurt by the weaker growth in China. Over in Asia, we expect Chinese equities to remain volatile due to its muted growth momentum, continued weakness in the property market and weak confidence among households and corporates.

For the bond market, we maintain our preference for high quality investment grade bonds and continue to view bonds as an important portfolio stabiliser amid the fluid macro environment. As inflation moderates and ease towards the Fed's target, we look to increase the duration of the bond holdings when appropriate.

2023 was a strong year for global equities. Wall Street analysts predicted a down year for global equities but it ended positive 20%. However, the journey has not been smooth. Global equities suffered large drawdowns in March 2023 and in the third quarter, only to end the year near all-time high. Likewise for treasury yields that rose and fell sharply in the second half of the year. Investors that remained invested through the volatility would have finished the year positive. As such, we recommend investors to build their wealth by resisting the urge to time the market, but rather stay vested in their portfolio for the long term and dollar cost average.

We encourage you to take this opportunity to review your investment objective and portfolio. Should you require any assistance, please do not hesitate to contact us at <u>UOBAMSupport@uobgroup.com</u>.

Important Notice & Disclaimers

This document is for your general information only. It does not constitute investment advice, recommendation or an offer or solicitation to deal in Exchange Traded Funds ("ETFs") or in units in any Unit Trusts ("Unit Trusts", ETFs and Unit Trusts shall together be referred to as "Fund(s)") nor does it constitute any offer to take part in any particular trading or investment strategy. This document was prepared without regard to the specific objectives, financial situation or needs of any particular person who may receive it. The information is based on certain assumptions, information and conditions available as at the date of this document and may be subject to change at any time without notice. If any information herein becomes inaccurate or out of date, we are not obliged to update it. No representation or promise as to the performance of the Fund or the return on your investment is made.

Past performance of any Fund or UOB Asset Management Ltd ("UOBAM") and any past performance, prediction, projection or forecast of the economic trends or securities market are not necessarily indicative of the future or likely performance of the Fund or UOBAM. The value of any Fund and the income from them, if any, may fall as well as rise, and may have high

volatility due to the investment policies and/or portfolio management techniques employed by the Fund. Investments in any Fund involve risks, including the possible loss of the principal amount invested, and are not obligations of, deposits in, or guaranteed or insured by United Overseas Bank Limited ("UOB"), UOBAM, or any of their subsidiary, associate or affiliate ("UOB Group") or distributors of the Fund. Market conditions may limit the ability of the platform to trade and investments in non-Singapore markets may be subject to exchange rate fluctuations. The Fund may use or invest in financial derivative instruments and you should be aware of the risks associated with investments in financial derivative instruments which are described in the respective Fund's prospectus. The UOB Group may have interests in the Funds and may also perform or seek to perform brokering and other investment or securities-related services for the Fund. Investors should read the Fund's prospectus, which is available and may be obtained from UOBAM or any of its appointed agents or distributors, before investing. You may wish to seek advice from a financial adviser before making a commitment to invest in any Funds, and in the event that you choose not to do so, you should consider carefully whether the Fund is suitable for you. Any reference to any specific country, financial product or asset class is used for illustration or information purposes only and you should not rely on it for any purpose. We will not be responsible for any loss or damage arising directly or indirectly in connection with, or as a result of, any person acting on any information provided in this document. Services offered by UOBAM Invest are subject to the UOBAM Invest Terms and Conditions.

UOB Asset Management Ltd Co. Reg. No. 198600120Z